


411010072476 (key # 1)

Sudoku Puzzle





411010072476 (key # 1)

Sudoku Puzzle

Use this grid so you can identify the position of each cell in your answers.

1	2	3	4
5	6	7	8
9	10	11	12
13	14	15	16

1. What is the first shape you placed?

Where did you place this shape? Write the position number from the grid above.

Write an explanation of how you decided on placing your first shape.

2. What is the second shape you placed?

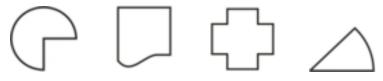
Where did you place this shape? Write the position number from the grid above.


Write an explanation of how you decided on placing your second shape.



411030032012 (key # 2)

Sudoku Puzzle







411030032012 (key # 2)

Sudoku Puzzle

Use this grid so you can identify the position of each cell in your answers.

1	2	3	4
5	6	7	8
9	10	11	12
13	14	15	16

1. What is the first shape you placed?

Where did you place this shape? Write the position number from the grid above.

Write an explanation of how you decided on placing your first shape.

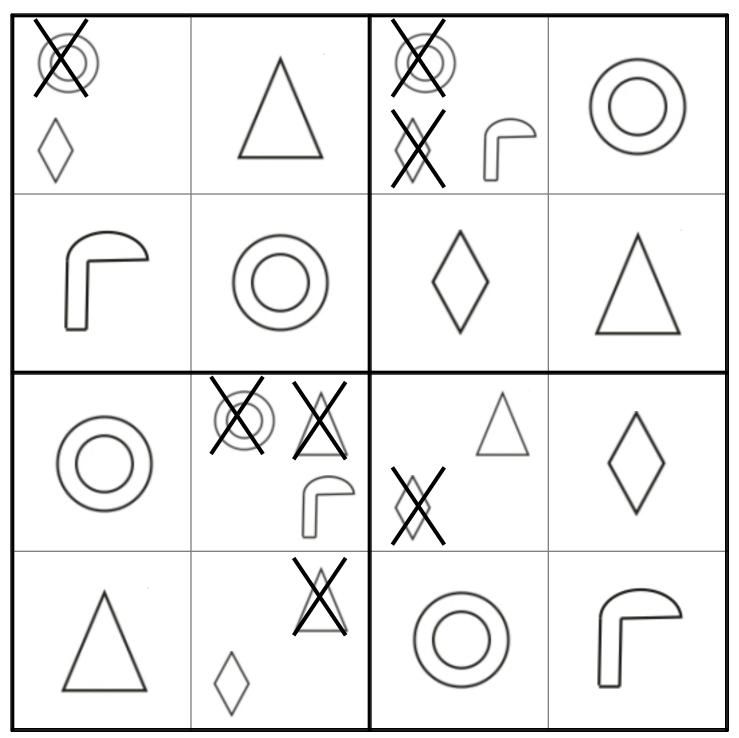
2. What is the second shape you placed?

Where did you place this shape? Write the position number from the grid above.

Write an explanation of how you decided on placing your second shape.



Sudoku Puzzle





Sudoku Puzzle

